

## **SALES BULLETIN**

Date:	No:	Page:
04.04.2019	SB2019-06	1 of 3

Applies to:		Bulletin subject:	
WTD	Χ	PRESSURE OIL FILTER REBUILDING KIT	
SAFETY WINDOWS			
AUTOMATION			
Created by:		GDA	
Approved by:		KRM	

## REBUILDING FOR PRESSURE OIL FILTER OUTSIDE POWER PACK Part number <u>10051816</u> Pressure Oil Filter, Rebuilding Kit Part number <u>10022320</u> Filter for replacement



Picture 1 Rebuilding Kit

IMS Technologies AS, Molandsveien 22, N-4994 AKLAND, Norway Phone: +47 37 14 32 00 Email: spareparts@imstec.no, service@imstec.no www.imstec.no








Date:	No:	Page:
04.04.2019	SB2019-06	2 of 3

## **Description:**

- Before rebuilding the oil filter arrangement, the shutdown procedure as described in maintenance instruction MD.0709 has to be followed.
- Remove the old filter inside tank as below pictures.
- Some adjustments are needed to fit the new bracket and oil filter. Different fittings are included in the rebuilding set for different adjustments and possible mounting.
- The hydaulic tubing arrangement varies from different doors and projects. The new hydraulic tubing arrangement therefore must be evaluated depending on the actual arrangement in order to find the optimum solution
- It's recommended to replace the oil at the same time.
- Before switching the power to the hydraulic pump on, it's important to air the hand pump.



Picture 2 Remove the old filter and leave the nut on the pipe as shown on the right picture above



Picture 3 When fitting the new filter bracket to the bulkhead union, the pipe inside oil tank need to be replaced with slightly longer pipe

IMS Technologies AS, Molandsveien 22, N-4994 AKLAND, Norway Phone: +47 37 14 32 00 Email: spareparts@imstec.no, service@imstec.no www.imstec.no



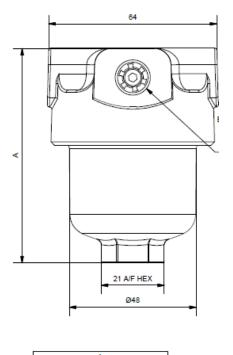



## **SALES BULLETIN**

Date:	No:	Page:
04.04.2019	SB2019-06	3 of 3



Picture 4 Example of modified filter solution with new tubing arrangement





Please contact: <a href="mailto:spareparts@imstec.no">spareparts@imstec.no</a>

IMS Technologies AS, Molandsveien 22, N-4994 AKLAND, Norway Phone: +47 37 14 32 00 Email: spareparts@imstec.no, service@imstec.no



www.imstec.no